

### 2.0x1.25mm SMD CHIP LED LAMP

Part Number: KPT-2012ZGC Green



**ATTENTION** OBSERVE PRECAUTIONS FOR HANDLING **ELECTROSTATIC** DISCHARGE **SENSITIVE** 

**DEVICES** 

### **Features**

- 2.0mm x1.25mm SMT LED,0.75mm thickness.
- Low power consumption.
- Wide viewing angle.
- Ideal for backlight and indicator.
- Various colors and lens types available.
- Package: 2000pcs / reel.
- Moisture sensitivity level : level 3.
- RoHS compliant.

### **Description**

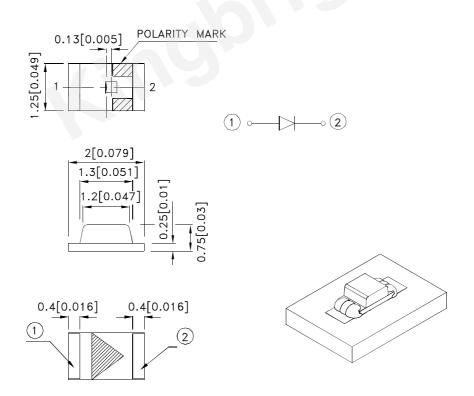
The Green source color devices are made with InGaN on Sapphire Light Emitting Diode.

Static electricity and surge damage the LEDS.

It is recommended to use a wrist band or anti-electrostatic glove when handling the LEDs.

All devices, equipment and machinery must be electrically grounded.

### **Package Dimensions**



- 1. All dimensions are in millimeters (inches).
- 2. Tolerance is ±0.1(0.004") unless otherwise noted.
- The specifications, characteristics and technical data described in the datasheet are subject to change without prior notice.
   The device has a single mounting surface. The device must be mounted according to the specifications.

SPEC NO: DSAF0706 **REV NO: V.10B** DATE: JUL/05/2012 PAGE: 1 OF 5 APPROVED: WYNEC **CHECKED: Allen Liu** DRAWN: F.Cui ERP: 1203003552

### **Selection Guide**

Part No.	Dice	Lens Type	lv (mcd) [2] @ 20mA		Viewing Angle [1]
		,,	Min.	Тур.	201/2
KPT-2012ZGC	Green (InGaN)	Water Clear	200	400	120°

### Notes:

- 1.  $\theta$ 1/2 is the angle from optical centerline where the luminous intensity is 1/2 of the optical peak value.
- 2. Luminous intensity/ luminous Flux: +/-15%.
  3. Luminous intensity value is traceable to the CIE127-2007 compliant national standards.

# Electrical / Optical Characteristics at TA=25°C

Symbol	Parameter	Device	Тур.	Max.	Units	Test Conditions
λpeak	Peak Wavelength	Green	515		nm	IF=20mA
λD [1]	Dominant Wavelength	Green	525		nm	IF=20mA
Δλ1/2	Spectral Line Half-width	Green	30		nm	IF=20mA
С	Capacitance	Green	45		pF	VF=0V;f=1MHz
VF [2]	Forward Voltage	Green	3.3	4.1	V	IF=20mA
lr	Reverse Current	Green		50	uA	V <sub>R</sub> =5V

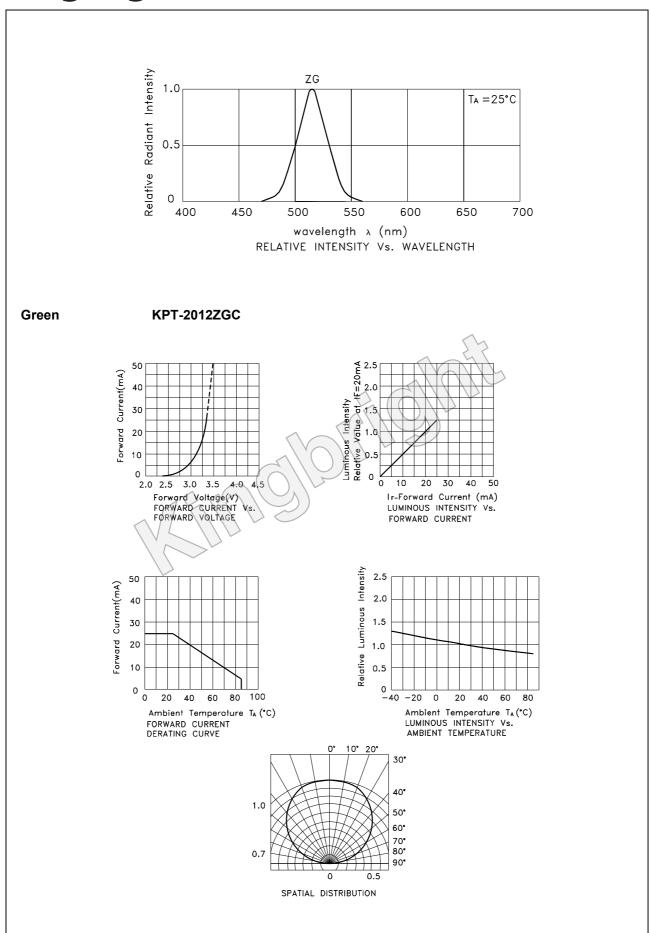
- 1.Wavelength: +/-1nm.
- Forward Voltage: +/-0.1V.
   Wavelength value is traceable to the CIE127-2007 compliant national standards.

## Absolute Maximum Ratings at TA=25°C

Parameter	Green	Units	
Power dissipation	102.5	mW	
DC Forward Current	25	mA	
Peak Forward Current [1]	150	mA	
Reverse Voltage	5	V	
Operating Temperature	-40°C To +85°C		
Storage Temperature	-40°C To +85°C		

1. 1/10 Duty Cycle, 0.1ms Pulse Width.

SPEC NO: DSAF0706 REV NO: V.10B DATE: JUL/05/2012 PAGE: 2 OF 5 **APPROVED: WYNEC CHECKED: Allen Liu** DRAWN: F.Cui ERP: 1203003552



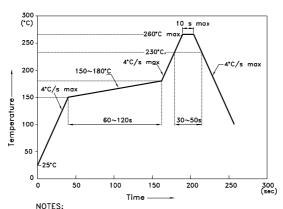
 SPEC NO: DSAF0706
 REV NO: V.10B
 DATE: JUL/05/2012
 PAGE: 3 OF 5

 APPROVED: WYNEC
 CHECKED: Allen Liu
 DRAWN: F.Cui
 ERP: 1203003552

### KPT-2012ZGC

Reflow soldering is recommended and the soldering profile is shown below. Other soldering methods are not recommended as they might cause damage to the product.

Reflow Soldering Profile For Lead-free SMT Process.



NOTES:

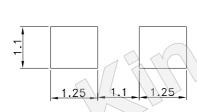
1.We recommend the reflow temperature 245°C(+/-5°C). The maximum soldering temperature should be limited to 260°C.

2.Don't cause stress to the epoxy resin while it is exposed to high temperature.

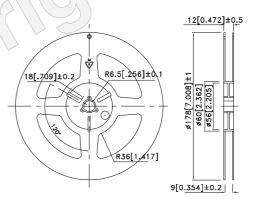
to high temperature.

3.Number of reflow process shall be 2 times or less.

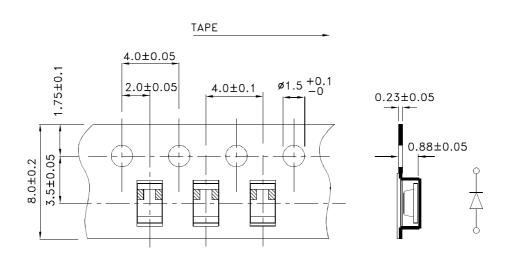
# Recommended Soldering Pattern (Units: mm; Tolerance: ± 0.1)



# Reel Dimension



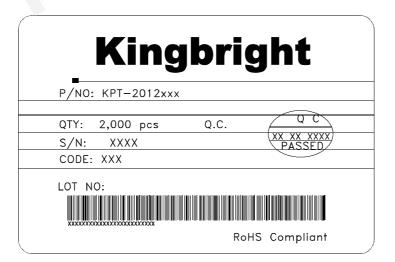
Tape Dimensions (Units: mm)



 SPEC NO: DSAF0706
 REV NO: V.10B
 DATE: JUL/05/2012
 PAGE: 4 OF 5

 APPROVED: WYNEC
 CHECKED: Allen Liu
 DRAWN: F.Cui
 ERP: 1203003552

# PACKING & LABEL SPECIFICATIONS USER DIRECTION OF FEED LABEL 2,000PCS / REEL 1 REEL / BAG OUTSIDE LABEL Kingbright Kingbright Kingbright



Detailed application notes are listed on our website. http://www.kingbright.com/application\_notes

60K / 56# BOX

SPEC NO: DSAF0706 APPROVED: WYNEC REV NO: V.10B CHECKED: Allen Liu DATE: JUL/05/2012 DRAWN: F.Cui

30K / 55# BOX

PAGE: 5 OF 5 ERP: 1203003552